Kess van Boven WICC Ravello 2012

ICPC-2^e-v4.2 a 2013 beta design



Not yet known as the

"Double Dutch Method", W11 Contraception oral and Y14, Z30.8 Condom

The ICPC-2e-v4.2

Small but still a family car

ICPC 1 (1987)



ICPC-2^e-v4.2





The ICD-10

"Nice" and big but hard to control






The ICD-11 with all the linearizations



And we already have the Primary care linearization of the ICD-11. The ICPC-2^e-v4.2




Do not put too many persons in a car





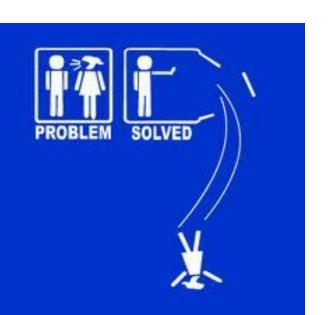
Otherwise you will get chaos and a devaluation of your car





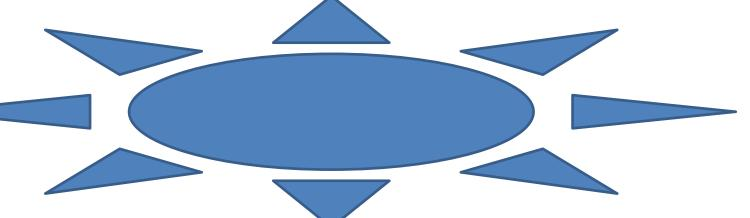
We have a problem in the Netherlands: The use the ICPC-1 with Dutch subcodes

How can we change to ICPC-2 without losing the information in the subrubrics?






This is probably not the best method



Use the thesaurus, the map of the ICPC-2^e-v4.2 to ICD-10



The ICD classes to link the Dutch subcodes to the ICPC-e-v4.2




ICPC-2^e with Dutch subclasses, just invented

2012-10-22 ICPC1subcviaICD10naarICPC2 7 kolommen per A3 incl engelse versie voorkant.pdf - Adobe Reader											
Bestand Bewerken Beeld Venster He		koommen per A5 inci engelse versie voorkanc.pur - Auove keauer									
	□ 1 / 1 □										
@ ents	F05	Visual disturbance other	H84		esbyacusis						
	F13	Eye sensation abnormal	H85	5 Ac	oustic trauma						
nplaint	F14	Eye movements abnormal	H86	5 De	eafness eafness						
	F15	Eye appearance abnormal	H99) Ea	r/mastoid disease other						
	F16	Eyelid symptom/complaint	K	Cir	culatory						
	F16	H02.6 Xanthelasmata palpebrae	KO1		eart pain						
	F17	Glasses symptom/complaint	K02	. Pre	essure/tightness of heart						
m	F18	Contact lens symptom/complaint	KO3		rdiovascular pain NOS						
	F27	Fear of eye disease	K04		lpitations/awareness of heart						
	F28	Limited function/disability (F)	KO5		egular heartbeat other						
ther	F29	Eye symptom/complaint other	KOE		ominent veins						
	F70	Conjunctivitis infectious	K07		/ollen ankles/oedema						
	F70	B30 Viral conjunctivitis	K22		sk factor for cardiovascular disease						
	F70	H10.0 Bacterial conjunctivitis	K22	. Z	82.4 Family history of hypercholesterolemie						
<mark>obacter-intestinal in</mark>	ıf∈ F71	Conjunctivitis allergic	K22		82.4 Family history of ischaemic heart disease an						
	F71	H10.1 Allergic conjunctivitis	K24	Fe	ar of heart disease						
	F72	Blepharitis/stye/chalazion	K25	Fe	ar of hypertension						
	F72	H00.0 Hordeolum	K27	' Fe	ar of cardiovascular disease other						
	F72	H00.1 Chalazion	K28		nited function/disability (K)						
	F72	H01.0 Blefaritis	K29) Ca	rdiovascular symptom/complaint other						
	F73	Eye infection/inflammation other	K70		fection of circulatory system						
	F73	H16.8 Dacrocystitis	K71		eumatic fever/heart disease						
	F73	H16.9 Keratitis, not specified	K71		00 Acute rheumatism						
ion	F73	H20 Iridocyclitis	K71	. 10	01 Acute rheumatism with heart disease						
	F74	Neoplasm of eye/adnexa	K72	Ne	oplasm cardiovascular						
ım	F74	C69 Malignant neoplasm of eye and adnexa	K72	C	38.0 Malignant neoplasm cardiovascular system						
	E7/1	D21 Ponign neoplasm of eye and adneya	K72	<u> </u>	15.1 Rapign pooplasm of heart						

ICPC-2^e with Dutch subclasses

2012-10-22 ICPC1subcviaICD10naarICPC2 7 kolommen per A3 incl engelse versie voorkant.pdf - Adobe Reader											
Bestand Bewerken Beeld Venster Help **											
	₽ 🗒 €	Gereedschappen Opmerki									
	_										
0	H84	Presbyacusis	L12	Hand/finger symptom/complaint	L98	Acquired deformity					
	H85	Acoustic trauma	L12	R29.8 Cold acra	L98	M20.0 Mallet finge					
	H86	Deafness	L13	Hip symptom/complaint	L98	M20.1 Hallux valgu					
	H99	Ear/mastoid disease other	L14	Leg/thigh symptom/complaint	L98	M20.4 Hammer to					
	K	Circulatory	L15	Knee symptom/complaint	L98	M21.4 Pes planus					
	K01	Heart pain	L16	Ankle symptom/complaint	L98	M21.7 Unequal leg_					
	K02	Pressure/tightness of heart	L17	Foot/toe symptom/complaint	L99	Musculoskeletal dis					
	K03	Cardiovascular pain NOS	L17	M77.4 Metatarsalgia	L99	M22.2 Retropatella					
	K04	Palpitations/awareness of heart	L17	R29.8 Cold acra	L99	M23.3 Non trauma					
	K05	Irregular heartbeat other	L18	Muscle pain	L99	M23.3 Old meniscu					
	K06	Prominent veins	L18	M79.7 Fibromyalgia	L99	M23.5 Instable kne					
	K07	Swollen ankles/oedema	L19	Muscle symptom/complaint NOS	L99	M24.0 Corpus libei					
	K22	Risk factor for cardiovascular disease	L20	Joint symptom/complaint NOS	L99	M35.3 Polymyalgia					
	K22	Z82.4 Family history of hypercholesterolemie	L26	Fear of cancer musculoskeletal	L99	M35.7 Hyper laxity					
	K22	Z82.4 Family history of ischaemic heart disease and		Fear of musculoskeletal disease other	L99	M84.1 Pseudoartro					
	K24	Fear of heart disease	L28	Limited function/disability (L)	L99	M94.0 Syndrome c					
	K25	Fear of hypertension	L29	Musculoskeletal symptom/complaint other	N	Neurological					
	K27	Fear of cardiovascular disease other	L70	Infection of musculoskeletal system	N01	Headache					
	K28	Limited function/disability (K)	L70	M00 Septic arthritis	N03	Pain face					
	K29	Cardiovascular symptom/complaint other	L70	M86 Osteomyelitis	N04	Restless legs					
	K70	Infection of circulatory system	L71	Malignant neoplasm musculoskeletal	N05	Tingling fingers/feet					
	K71	Rheumatic fever/heart disease	L71	C46.1 Malignancy of musculoskeletal system	N06	Sensation disturban					
	K71	100 Acute rheumatism	L72	Fracture: radius/ulna	N07	Convulsion/seizure					
	K71	IO1 Acute rheumatism with heart disease	L73	Fracture: tibia/fibula	N07	R56.0 Convulsion c					
	K72	Neoplasm cardiovascular	L74	Fracture: hand/foot bone	N08	Abnormal involunta					
	K72	C38.0 Malignant neoplasm cardiovascular system	L74	S62.5 Fracture ossa phalanges hand	N08	G25.2 Involuntary					
	K72	D15.1 Benign neoplasm of heart	L74	S92.5 Fracture ossa phalanges foot	N16	Disturbance of smel					

One classification with local adaptations



One ICPC (ICPC-2^e-v4.2) at rubric/class level with local adaptations (the subclasses). Use the ICD-10 classification for the subclasses


Benefits

The comparison at ICPC rubric level is guaranteed

Reporting on the selected subclass level is guaranteed

Reporting on ICD level is guaranteed and adapted to local conditions

Side Effects



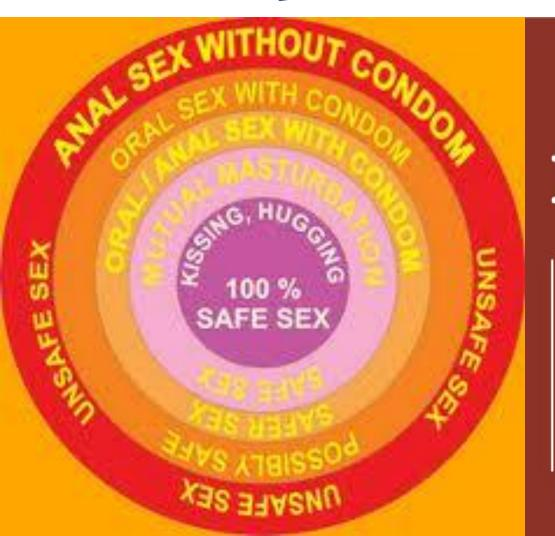
Problems in analyzing the data:

The danger of not using the the "subclasses" on the two-pager. So the selection on subclass level is only guaranteed when the GP always use them.

The ICPC-2^e-v4.2 and the ICD-11



Double Dutch, WONCA en WHO, we start in the centre but no children (double Dutch)



I AM DIFFERENT

