Johannesburg. South Africa September 20, 2013

Wonca, WHO and WHOFIC: Progress and challenges in ICD11

Michael Klinkman, MD, MS
Professor, Department of Family Medicine
University of Michigan
Chair, Wonca International Classification Committee
Deputy Chair, WHO Primary Care Consultation Group

What we will cover

- Why does this classification stuff matter?
- What is the core content of general/family practice? (what do we need to classify and code?)
- Differences between the domains covered by ICPC (Wonca) and ICD (WHO)
- Connecting ICPC-2 and ICD-10
- Current work on ICD-11
- Issues for the future: ICPC-3, ICD-11, and ICF

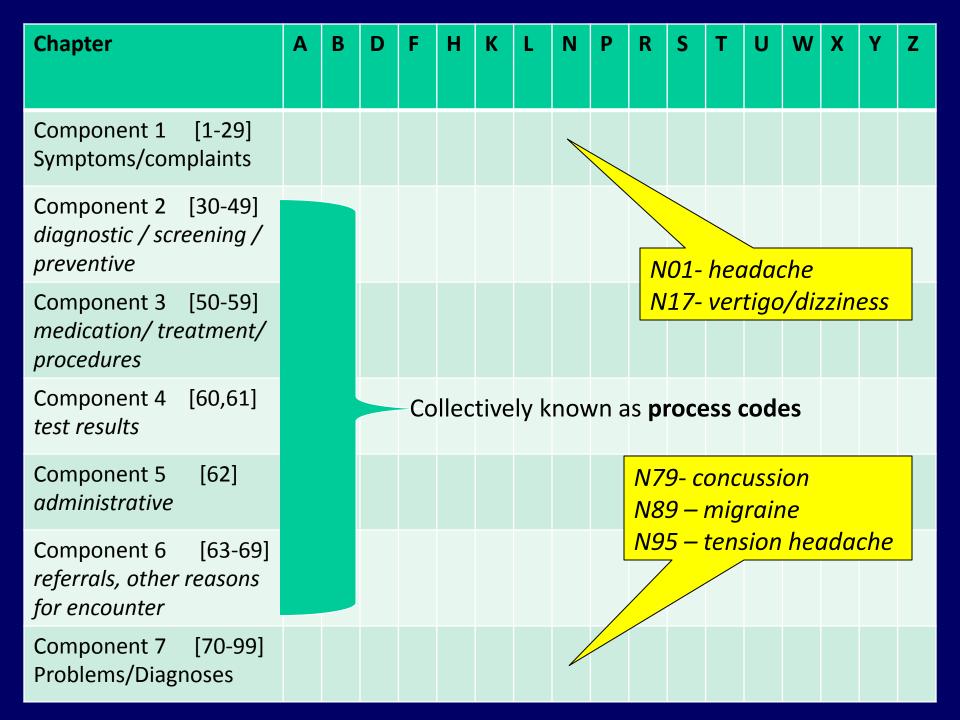
If you can not consistently and reliably capture what you do, you can not describe it – or count it.

If you can not describe it or count it, you can not demonstrate its value.

Core content of primary care

- Requests for help
- Problems (not just medical)
- Risk (risk factors)
- Function and well-being
- Personal goals and preferences
- Actions and interventions (the things we do)

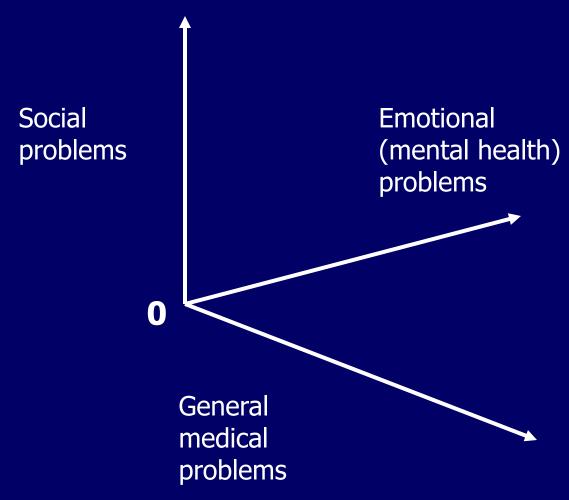




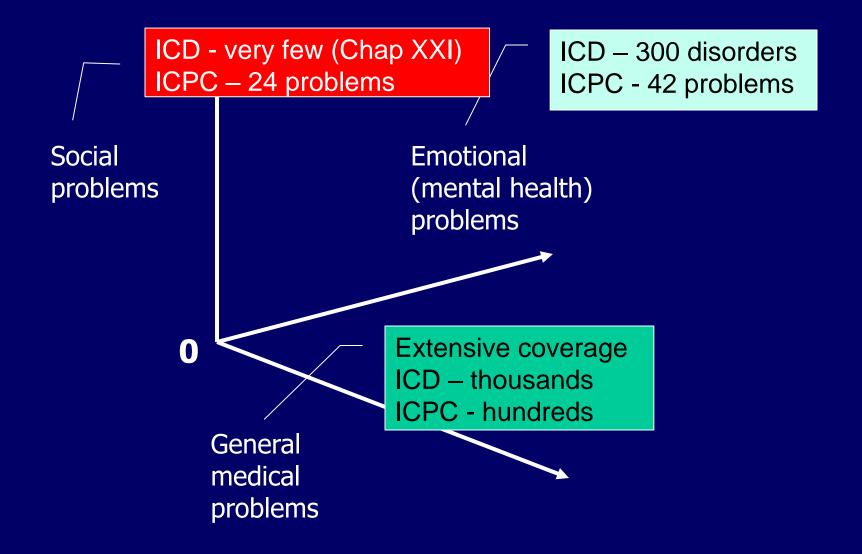
Core content coverage: ICPC and WHO classification tools

Domain	Wonca	WHO
Requests for help	ICPC - RFE	?
Problems	ICPC (problems, diagnoses)	ICD (diagnoses only)
Risk factors		
Function		ICF
Personal goals		
Actions, interventions	ICPC - process codes	ICHI (proposed)

The 3 dimensions of primary care "diagnosis"

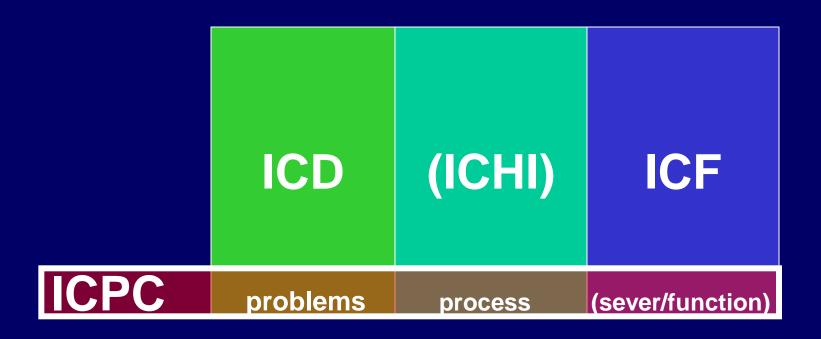


ICPC and ICD coverage of 'diagnosis'



How does ICPC relate to ICD?

ICPC integrates core content of WHO-FIC ICPC maps to more specific content



Bridges between ICPC and other standards

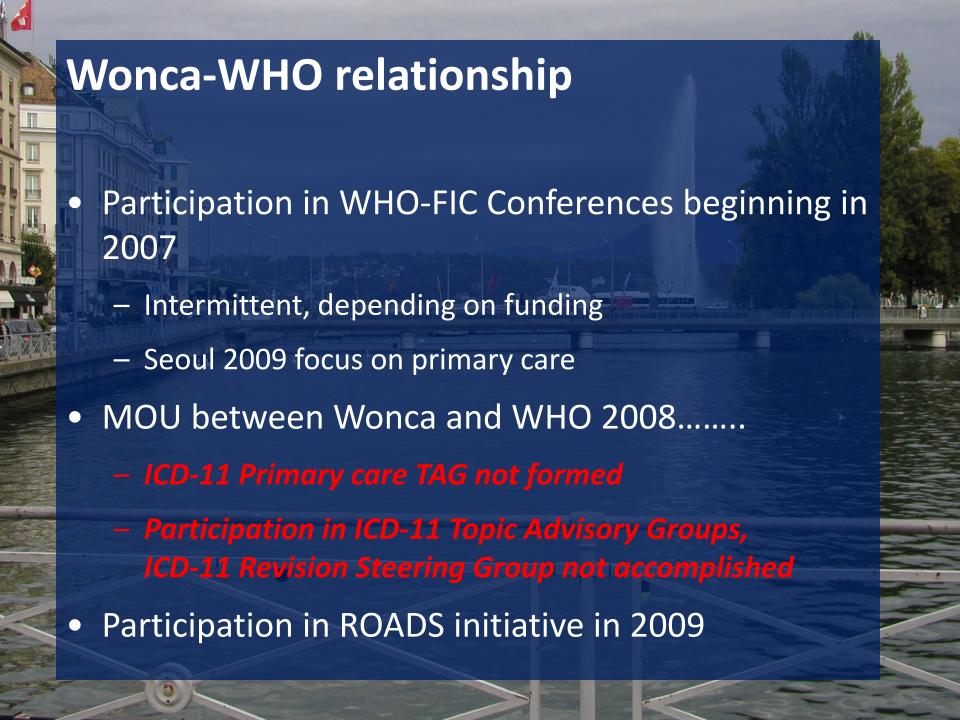
- ICPC-2 ICD-10
- ICPC-2 ICD-9-CM
- (working on ICPC ICD-11)
- Controlled Clinical terminologies to ICPC
 - ENCODE, TransHis, ICPC Plus, 3BT, others
- SNOMED Primary Care RefSet to ICPC-2
- Links between ICPC and:
 - CPT, SF-12, WONCA/COOP charts
 - work on ATC-codes, ICIDH

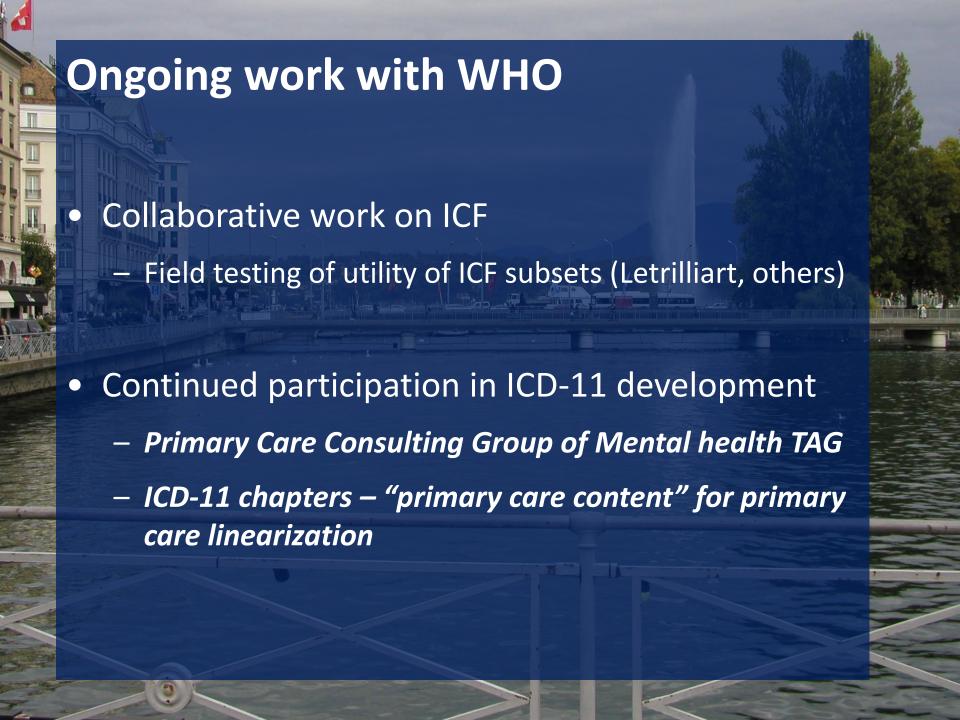


Chapter N: ICPC-2 to ICD-10 mappings

ICPC code	comp	Label	Mapped ICD-10 codes
N01	1	Headache	G44.3, G44.8, R51
N17	1	Vertigo/dizziness	R42
N70	7	Poliomyelitis	A80, A85.0, B91
N71	7	Meningitis/encephalitis	A32.1, A39.0, A83, A84, A85.1, A85.2, A85.8, A86, A87, B00.3, B00.4, B37.5, B58.2, B94.1, G00, G01, G02, G03, G04, G05
N89	7	Migraine	G43, G44.1
N94	7	Peripheral neuropathy	G54, G55, G56.1, G56.2, G56.3, G56.4, G56.8, G56.9, G57, G58, G59, G60, G61, G62, G63, G64, M79.2







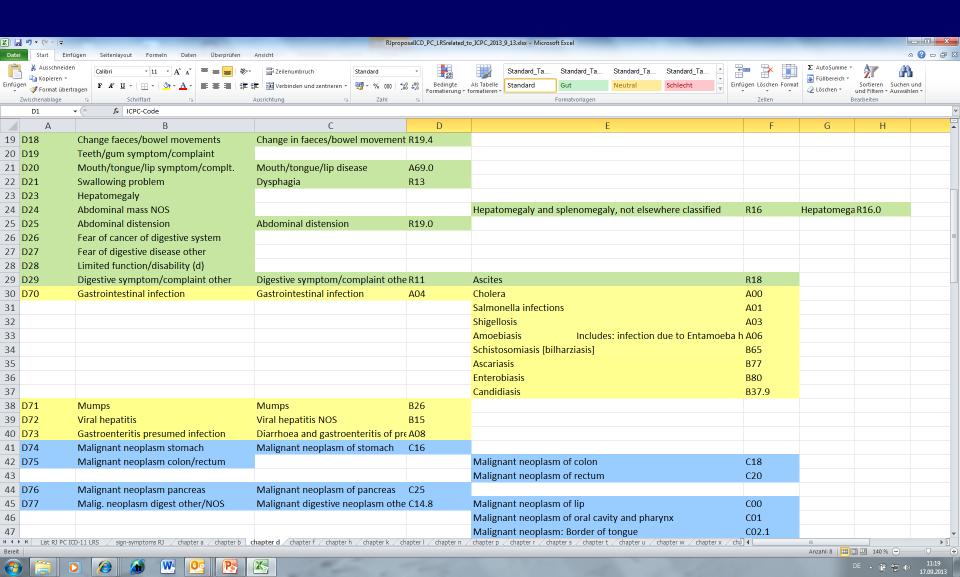
WHO ICD-11 mental health: Primary Care Consulting Group

- Equal representation between primary / specialty care
- Initial list of 28 disorders
 - Controversy on 'anxious depression', 'bodily stress syndrome', 'health anxiety'
- International focus group to focus on 3 controversial areas
 - Validated AD, to some degree BSS, ? HA
- International field trial focused on clinical utility of AD, BSS, HA
 - SE Asia, Africa, Pakistan, Brazil, UK, NZ, others
 - WICC/Wonca WPMH next round?
- Work slow, behind schedule, funding a problem

Work on ICD-11-PC

- Mutual interest in making collaboration work
- Difficulty in reconciling different approaches
- Fits and starts
- Recent work on chapter D illustrates problem of fitting ICPC in to hierarchical ICD-11 that has different organizing principle, different purpose

Current state of work to create ICD-11, primary care linearization' [TK. KVB]



So....


We want (need) to link to ICD-10 and ICD-11

Do we want an "ICPC inside" ICD-11?

OR

Do we carry on with ICPC-3 and continue to map to ICD?

A fork in the road



Assimilation

ICPC-2 (3) "inside" ICD-11-PC Expanded symptom content Expanded social content New content areas for ICF Full participation in WHO-FIC

Cooperation

ICPC-3 basic mapped to ICD-11 New content areas for ICPC-3 Simplifying and harnessing ICF Requires dedicated resources

STRUCTURE

Person: demographics social structure goals, preferences functional status (?) Problem(s): RFE as starting point current/active severity **Clinical Modifiers:** prevention risk factors significant events Actions ("Process"): Decisions Interventions Plans Time: Episode structure **Data import/export:**

A Primary Care Data Model: simple building blocks to capture complex reality.

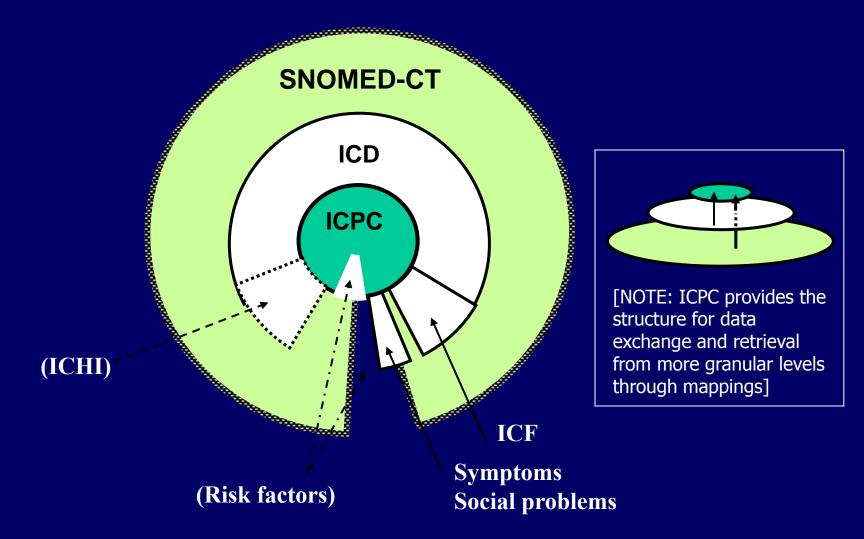
Klinkman, Phillips, Green, Pace: 2008

Exchange protocols

What are the key features of ICPC?

- Simple but comprehensive
 - Localization before etiology
 - Limited granularity based on frequency
 - high signal:noise ratio!
- Includes reason for encounter (RFE)
- Allows symptom diagnoses where appropriate
- Accommodates social problems (chapter Z)
- Episode-based can track process of care for problem over time

ICPC - ICD relationship ('wedding cake')



Klinkman and Virttanen: WHO, 2007